




# Circular Skylight Glass









1300 SKYSPAN (759 772)

skyspan.com.au

# Circular Skylight Glass

Skyspan Circular Glass Skylight is made from one piece of Glass with an aluminium frame to create an unblemished statement of architectural beauty.

Size range 600mm – 2500mm diameter.



#### WHERE TO USE

Skyspan's Large Glass Skylight fit all Australian roof types including Corrugated, Metaldecks, Tile Roofs and Concrete Roofs. Suitable for any room where structurally compatible.

#### **TYPICAL INSTALLATIONS**

Roof pitch range:



#### **HINGING**

Hatches can be hinged on either short or long sides. Short side is the standard hinge fixing.



#### Ideal for:

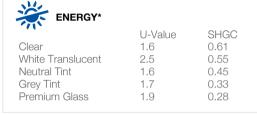








#### **RATINGS**





Complies with Bushfire AS 3959-2009\*\*





## **MANUFACTURE**

# Flashing and Frame

STANDARD MATERIALS
Aluminium frame welded for superior strength.

0.75mm Zincalume® flashing



**CUSTOM MATERIAL OPTIONS** 

#### Powder coated to Stainless Steel match Colerbond colour range

**CUSTOM FINISH** 

Mill

# **Engineering Certificate**

Structural Engineering Certificate and Glazing Compliance Certificate.

#### Glazing (Complies with AS1288)

STANDARD GLAZING

\_\_\_\_Neutral

CUSTOM GLAZING OPTIONS Clear

Grey Tint White Translucent

Blue

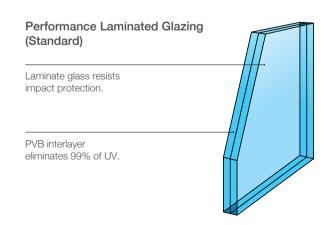
# **SIZING**

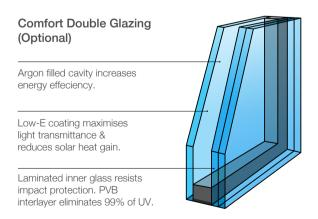
Dimensions in millimeters.

Diameter
600
800
900
1000
1100
1200
1500
1800
2000
2200
2400

# **GLAZING**

Laminated glass must be used for skylights installed 3m or more above floor level. (AS1288)







The Skyspan Traditional Skylight is manufactured to comply with the Australian Standard AS4285 and is covered by a seven (7) year guarantee.

## **FURTHER ONLINE INFORMATION**

INSTALLATION INSTRUCTIONS skyspan.com.au/installation TECHNICAL DRAWINGS skyspan.com.au/drawings PRICES skyspan.com.au/traditional-skylight





ss@skyspan.com.au skyspan.com.au









<sup>\*\*</sup>Ember Guard is need for roof pitch below 18°.